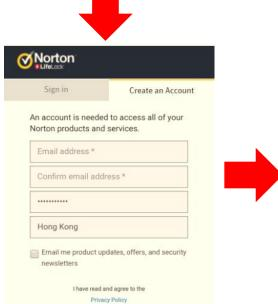
Norton Family Premier Get up and running in just 3 steps (iOS version)

Step 1: Parent's device – Set up Norton account

1. Customer will receive the SMS below after subscribing. Click the link in the SMS to activate the service.

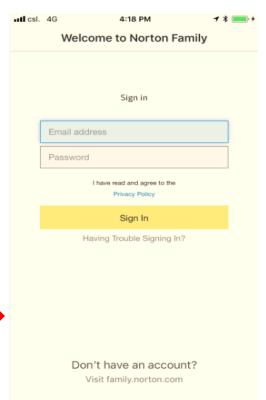
Thank you for subscribing to Norton Family Premier service. Please click URL to register, or sign into your Norton account to activate service. Please call 28881010 for inquiries.



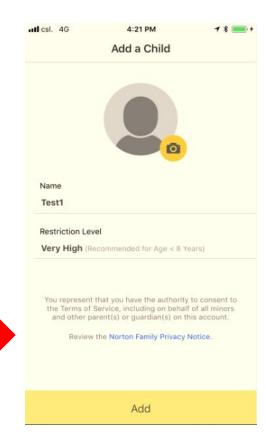
2. Click "Create an Account" and receive a confirmatory email. Then click "Confirm Now" to complete registration.

Create Account

(if you already have Norton account, please login and jump to step 4)



3. Go to "App Store" to install the "Norton Family for Parent" app and sign in. Then agree to the relevant policies.

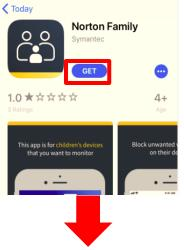


4. Add child. Enter the name of child and select restriction level. Norton Family will set default house rules based on the child's profile. You can customize the house rules at any time (please see slide-4 for details)

Step 2 : Child's device – sign into your Norton account and grant

permissions

5. Install and open the app on the child's device, then agree to relevant policies after signing in.



6. Sign into your Norton account. Choose the child who will use this device and assign a name. Enable Norton Family to access the following.





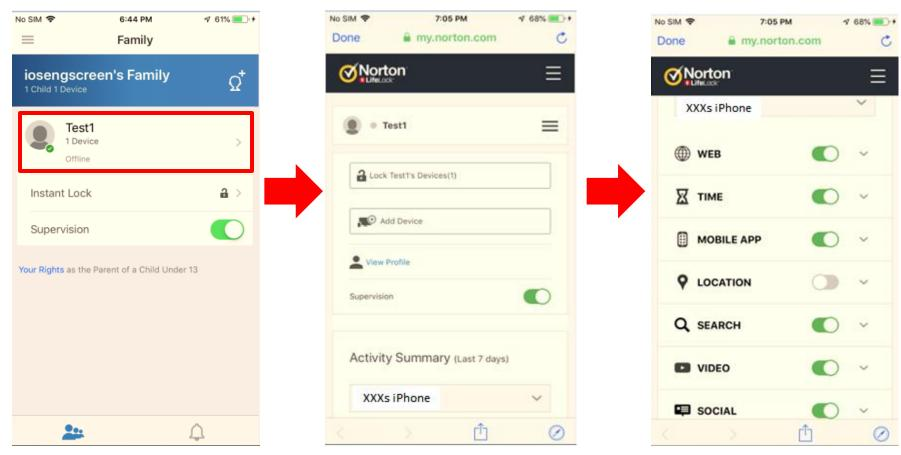
e) Enable restrictions

iOS "Settings" > "Screen Time" > "Content & Privacy Restrictions" > "Allow"

- "Allowed Apps" > turn off Safari
- "iTunes & App Store Purchases" > "Deleting Apps" > "Don't Allow" (prevents your child from removing Norton Family app)
- "Content Restrictions" > "App" > select the age range for your child (prevent your child from downloading apps that may be inappropriate for the age)
- f) Delete inapplicable browser apps (e.g. Chrome)

Step 3: Parent defines house rules

7. Select child, then scroll down the page. You can see and modify the settings for house rules (please refer to "Define house rules" at Norton's website for details of web supervision, time supervision, search supervision, social network supervision, video supervision, location tracking and mobile app supervision)



If you need support from Norton, please go to: https://support.norton.com/sp/en/us/norton-family/current/info